3 BEDROOM 2 BATHROOM

WIDTH = 38'-0" DEPTH = 50'-0"

HAVILLAND





SQUARE FOOTAGE

1st FLOOR: 1330 SQ. FT. TOTAL: 1330 SQ. FT.

GARAGE: 402 SQ. FT. FRONT PORCH: 108 SQ. FT. **REAR PORCH:** 60 SQ. FT.



ELEVATION- A

| drbdesign@drbhomedesign.com | 919.631.5979 |

PRICES, PROMOTIONS, INCENTIVES, FEATURES, OPTIONS, FLOOR PLANS, ELEVATIONS, DESIGNS, MATERIALS AND DIMENSIONS ARE SUBJECT TO CHANGE WITHOUT NOTICE. SQUARE FOOTAGE AND DIMENSIONS ARE ESTIMATED AND MAY VARY IN ACTUAL CONSTRUCTION, ACTUAL POSITION OF HOUSE ON LOT WILL BE DETERMINED BY THE SITE PLAN AND PLOT PLAN. FLOOR PLANS AND ELEVATION RENDERINGS ARE ARTIST CONCEPTIONS, FLOOR PLANS ARE THE COPYRIGHTED PROPERTY OF H&H HOMES. ANY USE, REPRODUCTION, ADAPTATION, OR DISPLAY OF THE PLANS IS STRICTLY PROHIBITED. SEE NEW HOME SALES CONSULTANT FOR CURRENT DETAILS. COPYRIGHT © 2022 A&G RESIDENTIAL

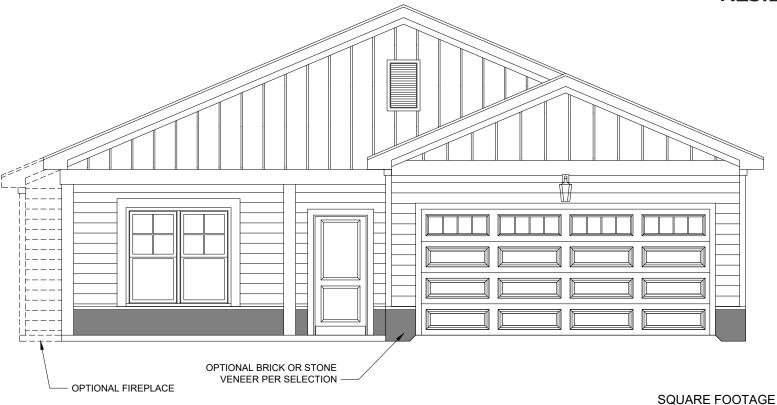
SHEET OF

3 BEDROOM 2 BATHROOM

WIDTH = 38'-0" DEPTH = 50'-0"

HAVILLAND





1st FLOOR: 1330 SQ. FT. TOTAL: 1330 SQ. FT.

GARAGE: 402 SQ. FT. FRONT PORCH: 108 SQ. FT. **REAR PORCH:** 60 SQ. FT.



ELEVATION-B

| drbdesign@drbhomedesign.com | 919.631.5979 |

PRICES, PROMOTIONS, INCENTIVES, FEATURES, OPTIONS, FLOOR PLANS, ELEVATIONS, DESIGNS, MATERIALS AND DIMENSIONS ARE SUBJECT TO CHANGE WITHOUT NOTICE. SQUARE FOOTAGE AND DIMENSIONS ARE ESTIMATED AND MAY VARY IN ACTUAL CONSTRUCTION, ACTUAL POSITION OF HOUSE ON LOT WILL BE DETERMINED BY THE SITE PLAN AND PLOT PLAN. FLOOR PLANS AND ELEVATION RENDERINGS ARE ARTIST CONCEPTIONS, FLOOR PLANS ARE THE COPYRIGHTED PROPERTY OF H&H HOMES. ANY USE, REPRODUCTION, ADAPTATION, OR DISPLAY OF THE PLANS IS STRICTLY PROHIBITED. SEE NEW HOME SALES CONSULTANT FOR CURRENT DETAILS. COPYRIGHT © 2022 A&G RESIDENTIAL

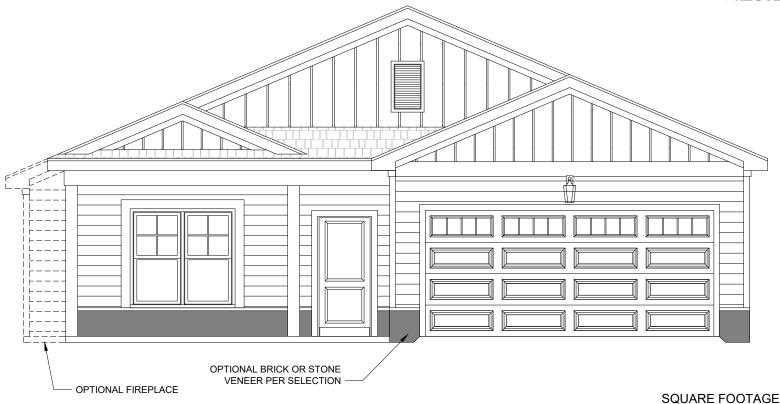
SHEET OF

3 BEDROOM 2 BATHROOM

WIDTH = 38'-0" DEPTH = 50'-0"

HAVILLAND







| drbdesign@drbhomedesign.com | 919.631.5979 |

ELEVATION-C

SHEET OF

1330 SQ. FT.

1330 SQ. FT.

402 SQ. FT.

108 SQ. FT. 60 SQ. FT.

1st FLOOR:

TOTAL:

GARAGE:

FRONT PORCH:

REAR PORCH:

3 BEDROOM 2 BATHROOM

WIDTH = 38'-0" DEPTH = 50'-0"

HAVILLAND





1st FLOOR: 1330 SQ. FT. TOTAL: 1330 SQ. FT.

GARAGE: 402 SQ. FT. FRONT PORCH: 108 SQ. FT. 60 SQ. FT. **REAR PORCH:**



ELEVATION-D

| drbdesign@drbhomedesign.com | 919.631.5979 |

PRICES, PROMOTIONS, INCENTIVES, FEATURES, OPTIONS, FLOOR PLANS, ELEVATIONS, DESIGNS, MATERIALS AND DIMENSIONS ARE SUBJECT TO CHANGE WITHOUT NOTICE. SQUARE FOOTAGE AND DIMENSIONS ARE ESTIMATED AND MAY VARY IN ACTUAL CONSTRUCTION, ACTUAL POSITION OF HOUSE ON LOT WILL BE DETERMINED BY THE SITE PLAN AND PLOT PLAN. FLOOR PLANS AND ELEVATION RENDERINGS ARE ARTIST CONCEPTIONS, FLOOR PLANS ARE THE COPYRIGHTED PROPERTY OF H&H HOMES. ANY USE, REPRODUCTION, ADAPTATION, OR DISPLAY OF THE PLANS IS STRICTLY PROHIBITED. SEE NEW HOME SALES CONSULTANT FOR CURRENT DETAILS. COPYRIGHT © 2022 A&G RESIDENTIAL

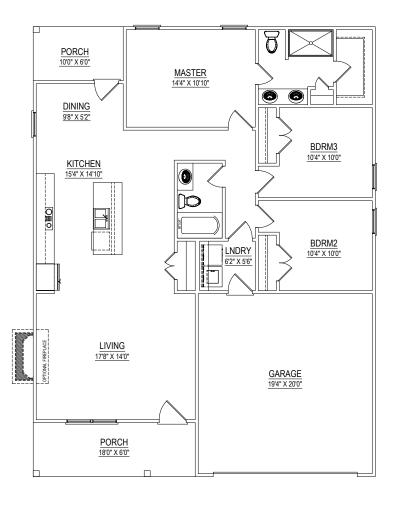
SHEET OF

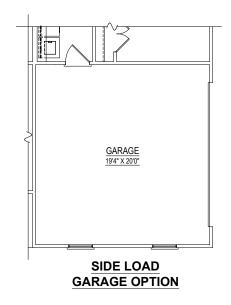
3 BEDROOM 2 BATHROOM

WIDTH = 38'-0" DEPTH = 50'-0"

HAVILLAND









FIRST FLOOR PLAN

| drbdesign@drbhomedesign.com | 919.631.5979

PRICES, PROMOTIONS, INCENTIVES, FEATURES, OPTIONS, FLOOR PLANS, ELEVATIONS, DESIGNS, MATERIALS AND DIMENSIONS ARE SUBJECT TO CHANGE WITHOUT NOTICE.
SQUARE FOOTAGE AND DIMENSIONS ARE ESTIMATED AND MAY VARY IN ACTUAL CONSTRUCTION. ACTUAL POSITION OF HOUSE ON LOT WILL BE DETERMINED BY THE SITE PLAN AND PLOT
PLAN. FLOOR PLANS AND ELEVATION RENDERINGS ARE ARTIST CONCEPTIONS. FLOOR PLANS ARE THE COPYRIGHTED PROPERTY OF H&H HOMES. ANY USE, REPRODUCTION, ADAPTATION,
OR DISPLAY OF THE PLANS IS STRICTLY PROHIBITED. SEE NEW HOME SALES CONSULTANT FOR CURRENT DETAILS. COPYRIGHT © 2022 ASG RESIDENTIAL

SHEET___OF___